Make Your Own Smart Clothes For Marketing and Gardening

By CHERIE NICHOLAS



THIS spring and summer the great army of American women who are still working for victory on the home front by doing their own marketing and gardening will want to look their best at all times.

The quickest way to lay the groundwork for fashion success on a war-economy basis is to get out the family sewing machine and do some stitching that will prove you're ready to win the fight in a smart and thrifty manner. Even if the only sewing machine you can get at is a long-neglected attic veteran, you will find that local sewing center experts can probably put it back in good working order with an inexpensive "tune-up."


The next step now that the machine is in working order is to take an inventory of back-number "male" clothes, for there is lots of good sturdy material there that can be made over into attractive slacks and jackets and blouses for utilitarian wear. Follow this up with some wise fabric buying of thrifty denims and printed cottons, then invest in

quickly stitched with the zig-zagger

attachment. Even ration-book marketing can be a smart adventure if you wear a thrifty, eye-catching costume as first time they've tried. pictured to the right. Red and white candy-striped cotton is used for the short - sleeved tailored shirtwaist ing the heel part of the palm down and faded blue denim fabric is used for the hip-slurring, sleek-fitting, repeating the process over and over cuffless slacks. If you have never tackled the job of making tailored slacks before, you can learn the fine rhythm to it. The dough should be points of cutting and fitting and tailored finishes in a few budget lessons at your local center. Experts process, It takes just so long, and will be glad to show you the ease with which slacks' placket closings The temperature should be fairly can be achieved by using the cording foot attachment.

Doing spade work in the garden combine it with a short-sleeved bread. striped cotton blouse as shown centered in the picture. And here's a the sun by adding a visor to a gay print cotton bandana that wraps around your head. Makes a really picturesque headdress, especially if the visor is green and the kerchief is in vivid exotic colors such as this

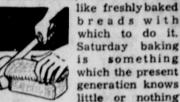




Homemade Breads Stimulate Appetites See Recipes Below

Let's Bake Breads

If you want to fill your home with delectable aroma, there's nothing



little or nothing about, because it's so easy to buy good bread.

Breads should be light and tender, tender crusted and flavor-packed. Hard to do? No, easy if you follow instructions. Many are the cooks who have baked perfect bread the

Kneading is important, but this is not difficult. This is done by pushinto the dough and folding over, then again. Once you establish the routine, there's a kind of fascinating kneaded until satiny and smooth. Don't try to hurry up the rising

good bread can't be hurried along. warm, around 80 to 85 degrees Fahrenheit for bread raising.

If you want to avoid the dark can be fun, and you can enjoy streaks in bread, add all the flour cool comfort all the while you are at the time of mixing. If added latgardening, if you make an all-in- er, flour gives a coarse texture and one overall with built-up bib top and makes unattractive streaks in the Two processes are used in making bread. If the sponge method is grand idea! Shade your eyes from employed, the yeast is allowed to work in a batter-like mixture before other ingredients are combined with it. In the straight method, all ingredients are combined at once.

Point-Saving Menus. Beef Tongue with Raisin Sauce **Riced** Potatoes Cabbage Au Gratin •Homemade Bread Carrot-Orange Salad Rhubarb Betty Beverage •Recipe Given

Lynn Chambers'

Bake in a moderately hot oven (400 to 425 degrees) 40 to 45 minutes.

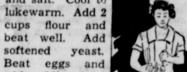
If you like rolls often, particularly for breakfast, may I suggest you keep this recipe for sweet dough conveniently at hand? It will make

enough dough for 2 coffee cakes or 3½ dozen sweet rolls. Foundation Sweet Dough.

cakes yeast 1/4 cup lukewarm water l cup milk 4 cup butter or substitute 1/4 cup sugar 1 teaspoon salt

2 eggs 5 cups enriched flour Soften yeast in lukewarm water.

Scald milk. Add butter, sugar, syrup and salt. Cool to



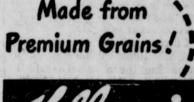
SEWING CIRCLE PATTERNS Frock to Accent Pretty Figure Jumper-Jacket for Sports, Street



ERSATILE and a well-loved style is the jumper-jacket. For sun-tanning, gardening and sports, wear the slim princess dress-the

wear the slim princess dress—the jaunty jacket makes an attractive outfit for street wear. Pattern No. 1306 is designed for sizes 12, 14, 16, 18, 20; 40 and 42, Size 14, dress, requires 2% yards of 39-inch fabric; jacket, short sleeves, 1% yards; 3% yards rie rac to trim ric rac to trim.

SEWING CIRCLE PATTERN DEPT. 149 New Montgomery St. San Francisco, Calif.
Enclose 25 cents in coins for each pattern desired.
Pattern NoSize
Name
Address
Made from '





several good patterns and you will have a perfect start-off for a successful sewing program.

Whether long or short slacks will provide the most figure flattery for you, or whether matching or contrasting jackets will suit your purpose best are matters that must be decided by each individual homesewer. It's wise to assemble a mixand-match wardrobe as far as possible, for interchangeable items give you endless costumes for manypurpose wear.

A real style winner for bicycle marketing is shown to the left in the illustration. It ensembles a denim jacket and knee-length cuffed slacks with a printed cotton blouse. The jacket buttons are anchored with bias-tape ends and the appliqued emblem on the jacket is

Waffle Pique Print

young housewife is wearing with her overall outfit. Please do observe the matching kerchief in her pocket too. adding still another flash of color to her garden ensemble.

And have you heard of the new gardening aprons that have built-in knee pads? You can get overalls too, with blue leather-topped knee pads.

Released by Western Newspaper Union.

Use Print Remnants

To Make Accessories

If you have several choice print

big vogue on for hats, bags,

at home of gay print. One of the newest ideas is to ensemble gloves,

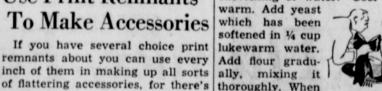
hat and petticoat of the same print.

So let your imagination go as far

If you are trying to save on sugar, here is a good recipe to follow for making bread:

*Enriched Bread. (Makes 4 1-pound loaves) 2 cups milk 1/4 cup light corn syrup or honey 4 teaspoons salt 2 tablespoons shortening cups water cake yeast ¼ cup water (lukewarm) 12 cups sifted enriched flour

Scald milk. Add syrup, salt, shortening or water. Cool to luke-



of flattering accessories, for there's thoroughly. When dough is stiff, place on lightly floured gloves, dickeys and any number of board and knead until satiny and other costume accents made of gay smooth. Shape into smooth ball. print. You can get patterns for Place in greased bowl. Cover and gloves and directions for making. let rise in a warm place until dou-Another idea is the ascot tie or large bled in bulk. Punch down. Let rise bow of gay print. You can fray these again. When light, divide into 4 about in self-fringe or you can add equal portions. Round up each pora brilliant touch by embroidering tion into a smooth ball. Cover and part of the flowers in multi-colored let rise 10 to 15 minutes. Mold into sequins. There's simply no limit to loaves. Place into greased pans the pretty things that can be made and let rise until doubled in bulk.

Lynn Says:

Sweet Toppings: The foundation recipe for rolls may be varied many times to give variety to rolls and coffee cakes. Here are several good topping

Mix ½ cup sugar, 2 tablespoons grated orange peel and 2 tablespoons orange juice on top of coffee cake during the last 10 minutes of baking.

Or, cream together 2 tablespoons of butter with 4 tablespoons brown sugar, 1/4 cup nutmeats, chopped, and 1/2 cup coconut. Spread on coffee cake just a few minutes before it finishes baking and brown under broiler.

Mix 2 tablespoons butter with 4 cup sugar, 3 tablespoons flour, 1/2 teaspoon each cinnamon and nutmeg and ¼ cup chopped nutmeats. Sprinkle on top of quick coffee cake batter.

Mix thoradd. oughly. Add remaining flour to make a soft dough. Turn out on lightly floured board and knead until satiny. Place in greased bowl, cover and let rise until doubled in bulk. Punch down. Shape into tea rings, rolls or coffee cakes, Place on greased baking sheets or

in greased pans. Cover and let rise until doubled in bulk. Bake in a moderate oven (375 degrees) 25 to 30 minutes for coffee cakes, 15 to 20 minutes for rolls.

Honey-Orange Rolls. 1 recipe Foundation Sweet Dough 1/4 cup honey

2 tablespoons grated orange rind When dough is light, punch down,

Let rest 10 minutes. Roll out to rectangular sheet 1/4 inch thick and 9 inches wide. Spread with honey and sprinkle with orange rind evenly over honey. Roll up jelly roll fashion, sealing edges. Cut into 1-inch slices. Place cut side down in well greased muffin pans. Cover and let rise until doubled in bulk. Bake in a moderate oven 20 to 25 minutes.

Variations for Sweet Dough: Add 2 cups raisins to Foundation Sweet Dough and bake in two loaves for raisin bread.

Quick Coffee Cake. (Makes 1 8 by 8 inch cake) 1½ cups sifted flour

2 teaspoons baking powder 1/2 teaspoon salt 1 egg

1/2 cup light corn syrup or honey 1/2 cup milk

3 tablespoons shortening

Sift together flour, baking powder and salt. Beat egg, add syrup, milk and shortening. Blend thoroughly. Add to flour mixture, stirring only enough to moisten flour. Pour over apricot or prune layer in greased square pan or top with cinnamon crumble mixture. Bake in a moderately hot oven (400 degrees) 25 minutes.

> Apricot or Prune Layer. (For Coffee Cake)

1/2 cup chopped cooked apricots or prunes tablespoon butter or substitute

tablespoons honey or light corn

Blend ingredients thoroughly and spread over bottom of greased pan before pouring in batter.

Cinnamon Crumble Topping. 2 tablespoons butter or substitute 2 tablespoons sugar

1/4 cup flour 1/2 cup dry bread crumbs

1/2 teaspoon cinnamon

Mix all together with a fork until mixture is of the consistency of coarse crumbs. Sprinkle over batter before baking. Released by Western Newspaper Union.

els along each side with a binding of one-inch tape. Strengthens them for the hard pulling men and boys give them rubbing hard after shywer baths.

1302

Date Frock A SMOOTHLY fitting, long-waist-

important dates without being

fussy. Lace edging or ruffling out-

lines the sweetheart neckline.

Pattern No. 1302 is designed for sizes

Clothes need a rest too. Don't

Machine stitch the drawstring on

pop's and junior's pajamas firmly

at center back. Then it's less likely

to become detached and get caught

Reinforce your heavy bath tow

wear the same thing day after day

11, 12, 13, 14, 16 and 18. Size 12, puff sleeves, requires 33's yards of 35 or 39-

inch material; 2 yards ribbon for bo lacing.

Olloho

if you can avoid it.

in the washer.

Bodice lacing is a novel touch.

ed frock that's gay enough for

Seams in children's clothing should always be smooth and carefully finished so that no raw edges remain to irritate sensitive young skin. Avoid seams that pull and draw. These, too, cause discomfort.

If you thumb-tack waxed paper to the pastry board before rolling out the pastry, the dough won't stick.

To curl a feather that has been damaged by water, sprinkle it liberally with salt and shake before a fire or over a hot radiator until dry.



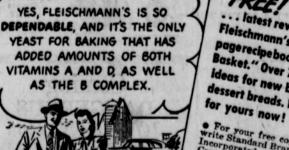


JACK: She talked about it all the JEAN: Why, it's fun to make them way to the station . . . said she didn't think young wives would take the double-quick recipe and Fleischtime to make hot rolls these days! mann's yellow label Yeast!

. . . and it's really easy with my

FREE! SEND FOR ME Fleischmann's famous 40pagerecipe book, "TheBread Basket." Over 70 wonderful ideas for new breads, rolls, dessert breads. Hurry...send

And all those vitamins go right into your baking with no great loss in the oven. So, always get Fleischmann's yellow label Yeast. A week's supply keeps in the ice-box.



and bags. Scallops and Appliques **Popular Trims for Frocks** A vast amount of scalloping is being done this season and you can't find anything more attractive than the little softly styled frocks that are finished off around all the edges

This refreshingly crisp and colorful young frock fits into the joyous spring perfectly. It is made of bright print waffle pique, the patterning done in a scalloped border or band effect in red, lime, blue and green high tones. You'll love the gay little cotton dresses such as are coming out this spring. A perky little tie-belt at each side achieves a it adaptable for any figure to wear. be achieved in this direction.



with scallops. Varied applique is another popular trimming feature. The applique ranges from vivid felt motifs so appropriate and clever for teen-age and children's clothes to most exquisite work done in lace and passementerie. However, the art of applique is at its best in the field of cutout print florals. There is no limpetite waistline as well as making | it to the eye-thrilling effects that can

