For Autumn Fashion Parade

By CHERIE NICHOLAS



### WAFFLES AT NIGHT-GUESTS' DELIGHT! (See Recipes Below)

### OUT OF THE WAFFLE IRON

Waffles! Um'm! Crisp and browned to suit the taste-a queenly dish, whether you're a homemaker who delights in calling in your friends-a "home body" who caters only to the family-or a lone eater who simply likes nice foods.

It's fun to make 'em . . . it's fun to bake 'em. And waffle baking has made so many homemakers-young and old-waffle-party conscious, that we've included in this week's column games especially suitable for waffle parties.

So why not be a hostess who is different! Invite the "gang" in for



our new deal entertainingwhethe your guests be . 'ubwomen, dauga ter's pals, the high school basketball team, or hubby's cronies-

neighborhood

waffle feed."

will go down in social history. Mark our words!

Waffle recipes can be divided into two parts--the "ordinary" or "regu lar" waffle-good enough for anybody; and the waffles with frills and furbelows -gingerbread waffles, chocolate waffles, etc. So we give you some of each.

Waffles. (Makes 5 waffles) 2 cups sifted flour 1½ cups milk

THIS WEEK'S MENU

WAFFLE PARTY Hot Bouillon Waffles Syrup Sausages Fruit Salad Homemade Chocolate-Mint Ice Cream Milk Coffee

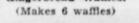
stand over night, or 11/2 hours. When ready to use, beat egg yolks, add to mixture and then add beaten whites. Bake 4 minutes on a very hot iron.

### Fruit Sauce for Waffles.

- 1/2 cup butter
- 2 cups powdered sugar 1 cup crushed berries
- 1 egg white
- 1 teaspoon vanilla

Cream butter, add powdered sug 'r and when well creamed, stir ors wide of brim or not, mushrooms in w ite of egg and vanilla. Mix thoroughly and add berries. Chill. Makes a delicious topping for waffles when served for supper, dessert, or even late-at-night as a "snack."

### Gingerbread Waffles.



11/2 cups pastry flour 1/4 cup sugar 1/2 cup molasses 2 eggs 1 cup sour milk 1 teaspoon ginger

DREPARE to see drastic innovations in millinery fashions this season. Perhaps the most significant and startling is the new coverup look that is achieved through curtain drapes, snood fantasies and various other intriguing devices.

There is an endless number of new silhouettes on the fall program, which carries the assurance of every one, being becomingly hatted this season. Basic hats are all on the list, so you can be utterly conservative in your choice. You will find your favorite beret on the list, all types of draped turbans, pillbox shapes galore, bonnets from Dutch to frontier-woman types, sailand cloches (very face-framing this year) also calots in versatile pleasing interpretations.

However these simply give start to the current millinery story. The big thrill is the revolutionary interpretations that daring designers are giving to the various type hats, through amazing back - curtain effects, cover-up devices and picturesque drapes. This all seems to convey a new message of "more hat than hair" in direct contrast to the long bobs showing as heretofore. Below to the right, in the group illustrated is a very new pompadour pillbox type made of sheered felt that achieves outstanding distinction and sophistication, via a coarse-mesh net snood draping, so voluminous it extends over the shoulders. Note also the decorative metal band ornament, from beneath which, the snood emanates in gath-



berets, to achieve a smart new look perfectly demonstrated in this model, which is a black skirt-felt shape worn to accent the new profile silhouette. That there are many ways of wearing the popular beret, adds to its popularity this season. Not only is the profile beret outstanding but emphasis is also given to huge berets worn back on the head in pompadour fashion.

A tremendous revival of feather trims is announced, which is an-other "reason why" hats take on a different look these days. Not only does fashion place "a feather in your cap" but entire hats are made The inhabitants of Thailand of feathers. And a perfect riot of (Siam) are called "Thai," which feathers enliven the new fall felts. while dressy headgear will flaunt Free People." Because the na-feathers in gayest mood. The little tives have always been known as hat above, to the left, is typical of Thai, and have preferred to call little feminine millinery confections, their country "Maung Thai," raththat call for cunning veils and the er than "Sayam" or "Siam," the use of hatpins.

One characteristic feature of town and country wide-brim felts, is that Thai, respectively, on June 24, crowns go towering to any height, 1939, by a notification of the presias you see in the model pictured dent of the council of ministers.





"HE dress which is practically a requirement for college entrance is the jumper. It's the basis of every well-planned school wardrobe, for it can be worn with different blouses and sweaters in

## People of Thailand

is a plural term meaning "The terms Siam and Siamese were officially changed to Thailand and

many interchangeable effects. Pattern No. 8018 presents a jumper which slim girls will like-it has a fitted waistline, marked with a shaped, wide belt. The top is supported with straps which cross and button in back. The regula-tion convertible collar blouse is included with the jumper pattern.

Pattern No. 8018 is in uneven sizes 11 to 19. Size 13 jumper requires 315 yards 35-inch material or 2% yards 54-inch ma-terial. Biouse with short sleeves takes 135 yards 35-inch material. For this attractive pattern, send your order to:

SEWING CIRCLE PATTERN DEPT. 149 New Montgomery Street San Francisco Calif. Enclose 15 cents in coins for Pattern No.....Size..... Name..... Address.....



You pay less for Clabber Girl but you use no more . . . Add to this Clabber Girl's half century record of perfect baking results and you will see why millions of proud homemakers use Clabber Girl, exclusively.

Order a can of Clabber Girl from your grocer today. You will be amazed when he tells you the price. You will be delighted with your baking results.



3 teaspoons baking powder 1/2 teaspoon salt

3 eggs

4 to 6 tablespoons melted shortening

Separate the eggs and beat the yolks with the milk. Add the sifted dry ingredients, then the melted shortening, and last, the stiffly beaten egg whites. Pour into hot waffle iron and bake until iron stops steaming.

### Variations for Standard Recipe.

Pineapple Waffles-Reduce milk in plain waffle recipe to 1 cup and add ¾ cup well-drained crushed pineapple.

Date Waffles-Add 1 cup chopped dates mixed with part of flour from recipe.

Ham Waffles-Add 6 tablespoons minced cooked ham to plain waffles.

Huckleberry Waffles-Add 1 cup well-drained, canned or fresh huckleberries mixed with 1/4 cup sugar. Nut Waffles-Add 1 cup finely

chopped nuts to standard waffle recipe. Spiced Waffles-Add 1 teaspoon

cinnamon, ¼ teaspoon cloves and ½ teaspoon nutmeg to batter for plain waffles. Nuts may be added to this. Corn Waffles-Add 1 cup welldrained, canned whole-kernel corn to standard recipe.

> Yeast Waffles. (Makes 5 waffles)


1% cups milk 1 teaspoon salt 4 tablespoors melted shortening 1 yeast cake 1/4 cup warm water 2 cups flour 2 eggs

Dissolve yeast in warm water. Add salt and melted fat, then milk and flour. Stir until smooth. Let

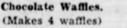
### LYNN SAYS:

Care of the Waffle Iron. Most modern electric waffle irons should not be greased, but extra richness must be put into the waffle batter. This should be poured on the pre-heated iron from a pitcher or with a large spoon.

With continued use, the cooking surface is apt to become brown, and it is a mistake to remove this unless it becomes burned or too thick. During the occasional scourings, great care must be taken not to get water into the connection plug or heating element. A damp cloth or a soft brush should be used to free the iron from excess batter or crumbs.



tablespoons melted shortening Beat eggs until light. Add sugar, molasses and sour milk. Sift dry ingredients together and add. Beat until smooth. Add shortening and ered fullness. bake 3 or 4 minutes. Serve with ice cream.



- 1% cups flour 3 teaspoons baking powder
- 1/2 teaspoon salt
- 6 tablespoons sugar
- 2 eggs
- 1 cup milk
- 2 squares chocolate
- 4 tablespoons butter

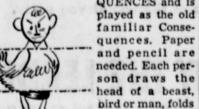
Mix and sift dry ingredients. Add milk, beaten eggs, fat and chocolate which has been melted over hot water. Preheat iron 8 minutes and bake waffle for 3 minutes.

> Apple Waffles. (Makes 6 waffles)

1½ cups flour 2 teaspoons baking powder 1 egg 2 tablespoons butter 1/4 teaspoon salt 2/3 cup milk 1/2 cup chopped apples 2 tablespoons lemon juice Dash of nutmeg Chop apples, add lemon juice and

nutmeg. Let stand for 15 minutes. Sift flour, measure, add dry ingredients and add apples and butter. Heat waffle iron 6 to 8 minutes, pour on batter and bake 2 to 3 minutes. Serve with butter and brown syrup. Here's a good game for your next

waffle party. It's called CONSE-QUENCES and is



bird or man, folds the paper over and passes it to

the neighbor on his left. Each person then draws a body of beast, bird or man, according to his fancy, and again folds the paper over. The last item to be added is the legs and feet. The paper is to be folded again and passed to the neighbor on the left, then all are opened. The results may be astonishing. (Released by Western Newspaper Union.)

Another hat that is making conversation in the fashion world is the profile beret. The hat below to the left, is typical of this new trend.

Luxury Blouse

Evening and dressy afternoon

blouses stress the luxury note more

importantly than it has been for

many past seasons. This distin-

guished blouse has an elaborate em-

broidery treatment expressed in

multi-colored sequins, beads and

metal threads. The use of rich and

glittering embroideries for the new

evening jackets follow the same

trend. The new deep armhole

seams so modish this fall, present

endless opportunity to introduce or-

Sweater V Necklines

"big idea" is to wear this sweater in

lightweight soft cashmere yarns

nate embroidery schemes.

in the upper right corner. In this instance, a striking hat-and-bag ensemble has been achieved with twotoned felt, bright blue and red glove stitching. Blue and red combinations is a "last word" message broadcasting from fashion centers, not only for hats but for the entire costume.

Sportsfelts are very wide of brim this season and have a nonchalant swagger picturesqueness about them that is most intriguing.

**Two-Piece Effect** 

(Released by Western Newspaper Union.)

# **Two Classes**

There are two distinct classes of people in the world; those that feel that they themselves are in a body; and those that feel that they themselves are a body, with something working it. I feel like the contents of a bottle, and am

curious to know what will happen when the bottle is uncorked .- William De Morgan.

### Adaptations

The whole secret of living is to make adaptations as they are necessary. Let none of us try to insist that nothing should ever be changed!-Jane Addams.

MILDNESS

IS ONLY ONE REASON I

SMOKE CAMELS. THEY

HAVE A SWELL

FLAVOR, TOO

CAME,

- THE CIGARETTE OF COSTLIER TOBACCOS

# clined to curves.

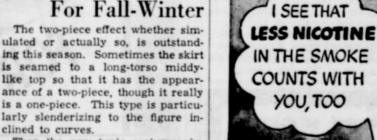
line make another interesting approach to the modish two-piece fashions. Youth seeks the peplum effects for they are especially adapted to slender hips but the more mature figure glories in the straight tunics and long torso bodice tops.

Emphasis on lace neckwear accessories continues as important fashion news. The fact that classic simplicity is the rule for daytime dresses of sheer wools and smart velveteens, has caused a revival or rather sustained interest in lovely feminine lingerie neckwear touches. New in the present showings are deep lace-trimmed collars with half sleeves of matching lingerie to be sewed into bracelet-length sleeves.

Sequins and Appliques **Trim Fine-Mesh Veils** Veils will be very ornate this season, with glittering accents of se-

Sweaters have become a campus and schoolgirl hobby. The fashion quins or appliques of tiny felt flowthat stands pre-eminently forth as ers. Some are dotted with tiny suede a favorite is the long torso pullover stars. sweater with a deep V-neckline. The

Very fine mesh veils prevail, some of which are bordered with spangles, others having rows of heavy over a smartly styled tweed skirt. chenille to finish them off.



Then the new tunic costumes interpret the two-piece vogue, being actually two-piece versions and not camouflaged. Tunics are running a big vogue, some straight-lined, others with a flare. Peplums sewed on at the waist-

Fall Fashion Program Includes Lace Neckwear

