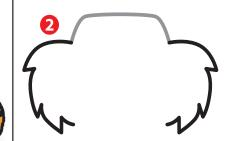
© 2021 by Vicki Whiting, Editor Jeff Schinkel, Graphics Vol. 37, No. 27

Make a tiny story book and read it to a friend or little sister or brother!


## Kid Scoop Together: **How to Draw a Tiger**











## KID SCOOP'S MISSION Children are born curious.

From their earliest days, sensory exploration brings delight and wonder. New discoveries expand their minds. When they unlock the joy of reading, their world widens further. Magic happens.

**Kid Scoop** opens the doors of discovery for elementary school children by providing interactive, engaging and relevant age-appropriate materials designed to awaken the magic of reading at school, at home, and throughout their lives.

For more information about our literacy non-profit, visit kidscoopnews.org

This week's word: **WISDOM** 

The noun **wisdom** means the ability and quality of having knowledge.

Kayla gained wisdom from reading many books.

Try to use the word **wisdom** in a sentence today when talking with your friends and family members.

1. Number each part of the story and each picture in order. Cut them all out.

2. Match the words with the pictures in the correct order.



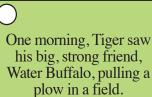
4. Draw a cover and staple the pages a tiny book.



together to make







A man was telling Water Buffalo what to do.

Tiger realized that he'd been tricked. He was furious as he pulled and clawed until he broke free of the ropes at last. But all that struggling had burned stripes into his beautiful golden fur!

The other animals

thought the stripes

looked funny. Even

today Tiger hides in the

shadows. And he is still

searching for wisdom.

Long ago, Tiger was one of the proudest animals in the jungle. He was proud of his long fangs, his sharp claws and his beautiful golden fur.

Tiger asked Water Buffalo, "Why do you listen to that strange little animal? He has no claws or fangs or even beautiful golden fur."

The man said,

"Wait here. I will go

home and get wisdom

for you. But first,

please let me tie you to

this tree so that you

don't eat my goats."

you think that? Talk about it

with a family member.


Tiger wanted wisdom very badly, so he agreed to be tied to the tree. Then the man left with his goats. Tiger waited and waited. He waited for a day. But the man never came back.

The next morning, Tiger saw the man walking home with his herd of goats. "STOP!" Tiger roared. "Give me your wisdom or I will eat you!"



Tiger thought to himself, 'Wow! I must get wisdom!"















## Wisdom Words Think of a phrase that

you think is wise. For example, "Treat others as you would want people to treat you." Look through the

newspaper to find and cut out the words that make this sentence. Glue the words onto a piece of paper to remind you of this piece of wisdom.

Standards Link: Research: Use the newspaper to locate information.

# What is a folktale?

How Tiger Got Its Stripes is a folktale from Vietnam. Folktales are stories that get passed from generation to generation. They can change as different people tell them over time. As such, they are created by "the folk," or the people. Long ago, these tales were spoken and never written down.



**FOLKTALE** 

## Scoop Puzzier **Famous Folktales** Fill in the missing vowels to discover the names of other folktales you probably have read or heard.

Have you read these? If not, look for them at your local library. Have a family folktale theater night! Make puppets of the characters and perform a show of the folktale, or just act out the parts with your family members.

## Double

**SHADOWS VIETNAM BUFFALO STRIPES WISDOM SPOKEN TIGER WATER ROPES GOATS CLAWS TREE TALE** 

**FUR** 

SOSWALCEAR ELCRAHISNS LAUGOTEFOP A F G W R P E W T O TFOTIGERAK KUARISESLE LBTSDEDOEN O S S S H A D O W S

Find the words in the puzzle.

How many of them can you

find on this page?

Standards Link: Letter sequencing. Recognize identical words. Skim and scan reading. Recall spelling patterns.

FMVIETNAMS

## **Good News Headline**

Read newspaper headlines to see how they are written. Think of some good news you would like to see as a headline. Write a headline for one or more good news articles.

Standards Link: Research: Use the newspaper to locate



# **My Favorite**

What is your favorite animal? Write three facts and three opinions about your favorite animal.