

Puzzles4Kids by Helene Hovanec


BIDDLE SEARCH – FABRICS

Look up, down, and diagonally, both forward and backward to find every word on the list. Circle each one as you find it. When all the words are circled, take the UNUSED letters and write them on the blanks below. Go from left to right and top to bottom to find the answer to this riddle: What fabric would you use to make a clown outfit?

CORDUROY DENIM	V	Е	L	V	Е	Т	Е	Е	Ν	Ρ	
FELT FISHNET	Т	Е	Ν	Н	S	Ι	F	0	Ι	R	
FLANNEL LACE	м	0	L	Е	S	К	Ι	Ν	т	Е	
LEATHER	R	L	Ν	0	L	Y	Ν	Y	А	Н	
LENO	A	J	Е	М	U	s	Е	W	s	т	panno
MESH MOLESKIN	Y	0	R	U	D	R	0	С	w	А	sinhte re
MUSLIN NYLON	0	М	Е	s	Н	0	Т	Е	А	Е	on o
RAYON SATIN	N	Е	R	L	L	F	Е	L	т	L	Cundica
TWEED	N	Е	Ν	Ι	L	D	Е	Ν	Ι	М	Cattrac
VELVETEEN WOOL	F	L	А	Ν	Ν	Е	L	Е	Ν	0	2000) Kina Fastrinse Sundiretta Inc. All richts reserved
WOOL	Riddle	answ	er:								©

Even Exchange by Donna Pettman


Each numbered row contains two clues and two 6-letter answers. The two answers differ from each other by only one letter, which has already been inserted. For example, if you exchange the A from MASTER for an I, you get MISTER. Do not change the order of the letters.





©2020 King Features Synd., Inc.

CASE

CASE







1. Has ups and downs. A SHORT THAT

3. An engine part. 4. A book box.

5. A type of window. 6. Completely covered.


7. Found in stores.




2077 HWY 101 | FLORENCE 541.902.9599








SPONSORED BY



©2020 King Features Syndicate, Inc.



Rids' Maze Solution
















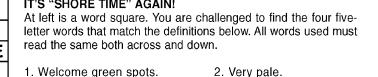


Poly-jester. newenA elbbiA

Y9W2nA

spi**x4**səjzznd

IT'S "SHORE TIME" AGAIN!



- 2. Very pale.
- 3. Coastline (SHORE, in place). 4. Frightening place.
- 5. Scornful expression. Answers: 1. Oases. 2. Ashen. 3. Shore. 4. Eerie. 5. Sneer.
- - 6. Encased. 7. Showcase. 4. Slipcase. 5. Casement. 2. Briefcase (pun). 3. Crankcase.
 - Answers: 1. Staircase.

IT'S MAGIC! You can make a quarter pass through a hole the size of a dime. Here's how: Fold the paper in half, place the quarter inside, and fold cormers "A" and "B" toward one another. The coin will fall through the hole without ripping the paper.

Kids' Maze

